


### **Kim and Carrots**

by Clara Vulliamy




It is morning, and Carrots is hungry!



### Would you like a drink, Carrots?




Now Kim is hungry, too.





Grandma is cooking breakfast. Careful, Carrots—it's hot.



Yummy, pancakes...Kim's favorite!

# Lion Yawn

by Sunny Dée Art by David Creighton-Pester

Stretch your jaw
with a great big yawn,
The lion way to
greet the dawn.









by Cathey J. Widell Art by Chiara Fiorentino

The pull-toy parade comes out of the sack,
Goes down the hallway, and then comes back.

Whir and pop and clickety clack!





# Funny Face

by Ellen Javernick Art by Beth Ann Bogert



Touch your ears,





Wiggle your nose,



See how far out Your tongue goes.



Raise your eyebrows, Show me a grin,



Open your mouth, And I'll put some food in.



## LULU'S Laundry by Lura Sanborn Art by Leah Danz

Pop! Daddy opens a round door on the square machine.

Glug, glug. He pours blue soap. In go the clothes.





Beep, beep. He presses buttons on the front.

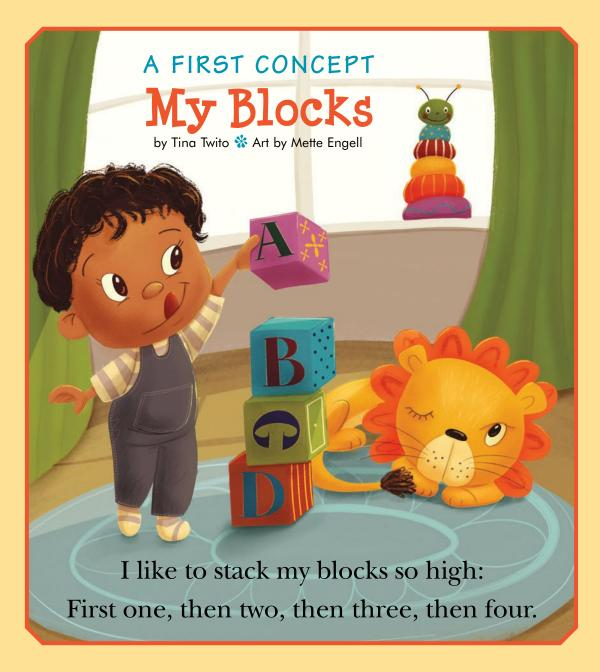
Swoosh, swoosh. The laundry bubbles and spins.

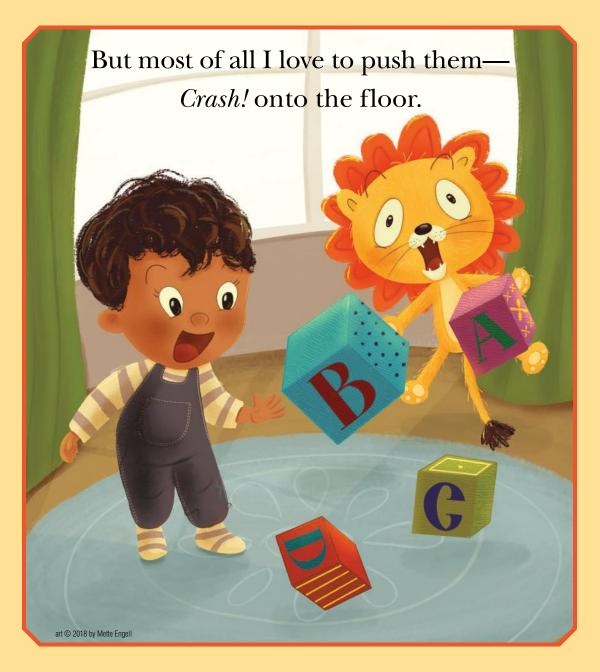




I smell the air, warm and clean. A steamy clean, made by the whirring laundry machine.











Now teeth are bright, Sweet dreams tonight.

## The Moon-Cradle

by Padraic Colum 🖈 Art by Evgeny Antonenkov

The moon crache's rocking and rocking, Affere a cloud and a cloud go by: Silenty rocking and rocking, she sk The moon cradle out in the sky.

art © 2018 by Evgeny Antonenkov





BABYBUG is for babies who love to be read to—and for adults who love to read to them. Here are a few tips to help you get the most out of this "play day" issue of BABYBUG.

- 1. Kim and Carrots: Kim delights in some pretend cooking in a toy kitchen while Grandma fixes breakfast. You can make a simple stove for your child by turning a cardboard box upside down and sketching in burners and knobs. You could even cut a door in one side for an oven. Add your smallest pots and pans, a few plastic bowls, wooden spoons, and maybe a pancake turner, and you are ready to play. Toys needn't be elaborate or expensive to be fun and worthwhile.
- **2. Pull-Toy Parade:** Once your child has mastered push-toys, offer pull-toys. Turning around to check on a pull-toy's progress while walking and holding a cord

requires slightly more toddler coordination and balance. To make your own, tie a curtain ring to a 12" string. Tie the other end to a shoebox so a teddy bear can have a ride. Or put plastic balls in a coffee can for a clickety-clack, down-the-hall-and-back toy. (The cord can easily be attached to the lid after poking holes in it.)

**3. LuLu's Laundry:** Circles come naturally to toddlers—stirring with a spoon develops into drawing circles with a crayon. Together, explore running your fingers around the many circles in this story.


– Sally Nurss, M.Ed.

BABYBUG (ISSN 1077–1131) is published 9 times a year, monthly except for combined May/June, July/August, and November/December issues, by Cricket Media, 70 East Lake Street, Suite 800, Chicago, IL 60601. Additional Editorial Office located at 1751 Pinnacle Drive, Suite 600, McLean, VA 22102. Periodicals postage paid at McLean, VA, and at additional mailing offices. For address changes, back issues, subscriptions, customer service, or to renew, please visit shop.cricketmedia.com, email cricketmedia@cdsfuffillment.com, or call 1-800-821-0115. Please give both new address and old address as printed on last label. Allow six to eight weeks for change of address. POSTMASTER: Please send address changes to BABYBUG, P.O. Box 6395, Harlan, IA 51593-1895.

James M. O'Connor, Director of Editorial; Kathleen Andersen, Associate Editor; Maria Hlohowskyj, Assistant Editor; Julie Peterson, Copyeditor; Suzanne Beck, Senior Art Director; Shavan Spears, Designer; Kristen Scribner, Digital Art Director; David Stockdale, Permissions Specialist. February 2018, Volume 24, Number 2, Copyright © 2018, Carus Publishing dba Cricket Media. All rights reserved, including right of reproduction in whole or in part, in any form. View submission guidelines and submit manuscripts online at cricketmag.submittable.com.

Grateful acknowledgment is given to the following publishers and copyright owners for permission to reprint selections from their publications. All possible care has been taken to trace ownership and secure permission for each selection. "Kirm and Carrots," text and art ⊚ 2004 by Clara Vulliamy, "Pull-Toy Parade," text ⊚ 1998 by Cathey Widel; "My Blocks," text ⊚ 2001 by Tina Twito; "Let's Explore: Nighty Night," photo credits are as follows: 20 (TC) Image Source/Alamy Stock Photo (Romona Robbins Photography), (TC-2) Khvost/Shutterstock.com, (LB) Myron Standret/Alamy Stock Photo; 21 (LT) Marynka Mandarinka/Shutterstock.com, (RT) lostinbids/iStockPhoto.com, (LB) Image Source/Alamy Stock Photo, (RB) Yuliia V/Shutterstock.com, photo credits accompanying "Guide for Caregivers" are as follows: Marfon Lopez MMG1 Design/Shutterstock.com, Pushish Images/Shutterstock.com, By Oksana Kuzmina/Shutterstock.com, garatotografia/Shutterstock.com.

Printed in the United States of America.











#### Look for these things in this BABYBUG.

Front cover art by Mette Engell art © 2018 by Mette Engell























